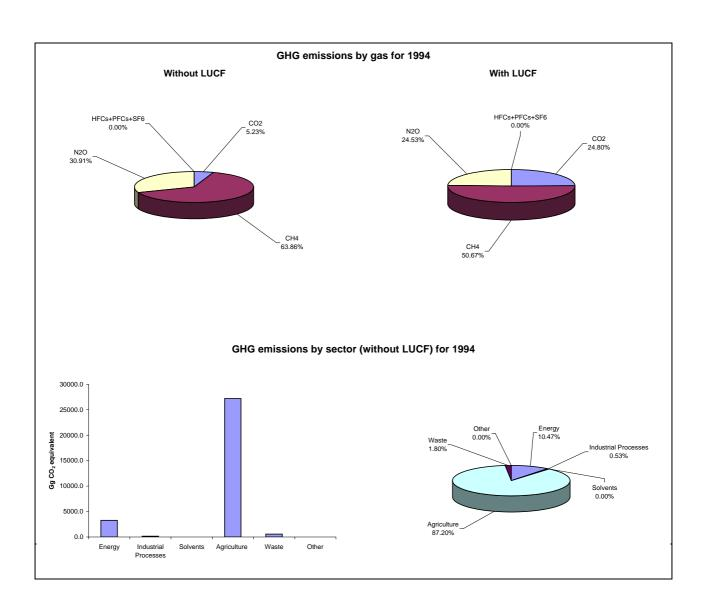

## **Emissions Summary for Nepal**

	Emissions, in	Emissions, in Gg CO₂ equivalent	
	1994	Latest available year (1994)	
CO2 emissions without LUCF	1,630.0	1,630.0	
CO2 net emissions/removals by LUCF	8,116.9	8,116.9	
CO2 net emissions/removals with LUCF	9,746.9	9,746.9	
GHG emissions without LUCF	31,188.9	31,188.9	
GHG net emissions/removals by LUCF	8,116.9	8,116.9	
GHG net emissions/removals with LUCF	39,305.7	39,305.7	

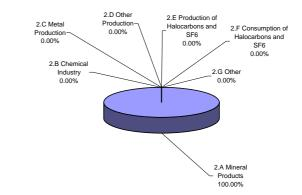


1.A.4. Other sector 74.07%

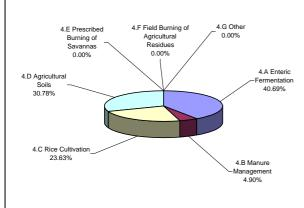


Breakdown of GHG emissions within the energy sector, 1994

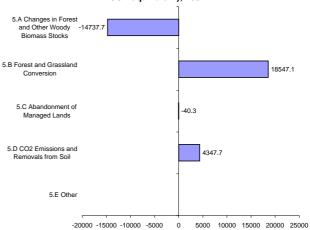
#### Breakdown of GHG emissions within the industrial processes, 1994



#### Breakdown of GHG emissions in the agriculture sector, 1994



# Breakdown of GHG emissions/removals within the LUCF sector, (Gg CO2 equivalent), 1994



### Breakdown of GHG emissions within the waste sector, 1994

